Bradley

3 Bedrooms / 2.5 Baths 2,181 sq ft GEORGIAN SERIES



Elevation AA



Elevation BB



Elevation CC



*Information believed accurate but not warranted. All drawings and elevation renderings are artistic representations only. Floor plan details & final decisions to be made by Kerley Family Homes. This document is for informational purposes only and is subject to change without notice. Please contact onsite agent for details regarding availability, lots and options. Updated 5/26/23

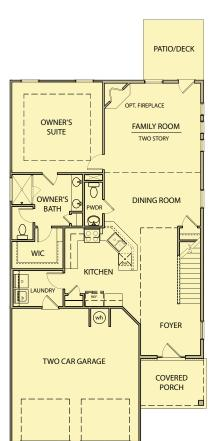


Bradley

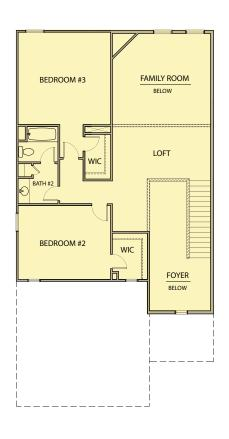
3 Bedrooms / 2.5 Baths 2,181 sq ft GEORGIAN SERIES



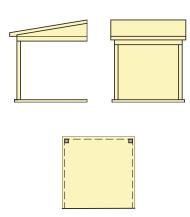
First Floor




Second Floor



Opt. Covered Porch



Opt. Media Room



Opt. 4th Bedroom



*Information believed accurate but not warranted. All drawings and elevation renderings are artistic representations only. Floor plan details & final decisions to be made by Kerley Family Homes. This document is for informational purposes only and is subject to change without notice. Please contact onsite agent for details regarding availability, lots and options. Updated 5/26/23



