Benjamin II 4 Bedrooms / 3.5 Baths 3,248 - 3,765 sq ft **EXECUTIVE SERIES**





Elevation AA







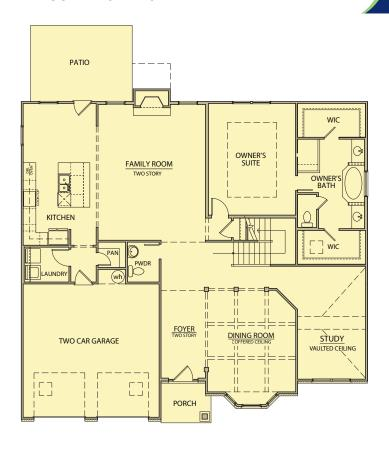
Elevation FH-1





Benjamin II 4 Bedrooms / 3.5 Baths 3,248 - 3,765 sq ft **EXECUTIVE SERIES**

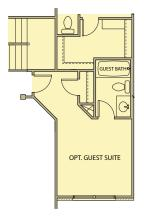




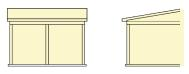


First Floor






Opt. Guest Suite



Opt. Covered Porch

Second Floor



Opt. Media Room



Opt. 5th Bedroom



Opt. 6th Bath





